UNIVERSITY OF LADAKH

OFFICE OF THE CONTROLLER OF EXAMINATION

(Administrative Office, Melong-Thang, Leh and Purig Guest House, Kurba-Thang, Kargil)

E-MAIL: uol.coe@gmail.com

NOTIFICATION

No: UOL/2023/COE-11/939 Dated: 02nd of November, 2023

It is notified for the information of all concerned that online examination form submission for UG 1st semester (Regular batch 2023 & backlog batch 2022 excluding B.Ed/B.P.Ed./BCA running in Kargil campus) and UG 3rd semester (Regular batch 2022 excluding B.Ed/B.P.Ed) is open from **03rd November 2023 to 10th November 2023.** All concerned may apply online by visiting university website or/and following the link given viz www.uol.ac.in and by login into students' portal.

One may generate the Admit card during the dates mentioned below -

Generation of Admit Card	14 th -15 th November 2023
--------------------------	--

Date sheet for practical exam will be notified separately.

Note:

- After 10th November 2023 (midnight) no any form shall be entertained.
- Candidate himself/herself shall be responsible for filling any wrong information. No extra time shall be given for edit/correction in any such cases.
- No refund of fee shall be done for shortage cases. Therefore, ensure before form submission.

Therefore, please read the Annexure-1 carefully before submitting the online examination form.

Sd/=

Controller of Examination University of Ladakh

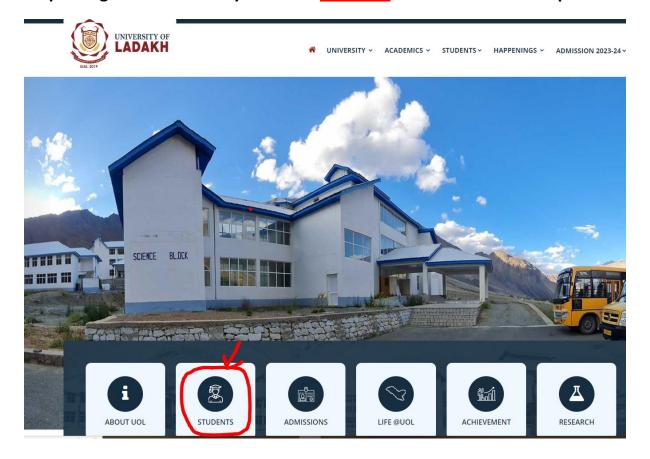
Enclosure:

• Annexure-1: Instructions for filling up the online examination form on the portal.

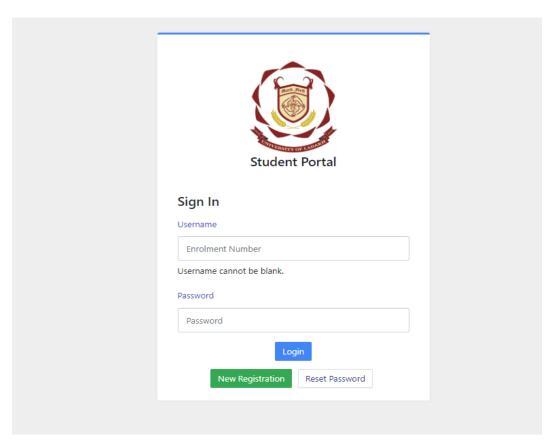
Copy to -

- 1. Registrar, University of Ladakh for information.
- 2. Director College Affairs for information.
- 3. Principals of all the constituent colleges of the University of Ladakh for information and necessary action.
- 4. Director, NIELET, Leh for information.
- 5. Convener (Examinations) of all the colleges/NIELET Leh for information and necessary action.
- 6. PA to VC for information to Hon'ble Vice Chancellor.
- 7. IT Cell of University of Ladakh for uploading of the circular on university website for wide coverage.
- 8. Office files for records.

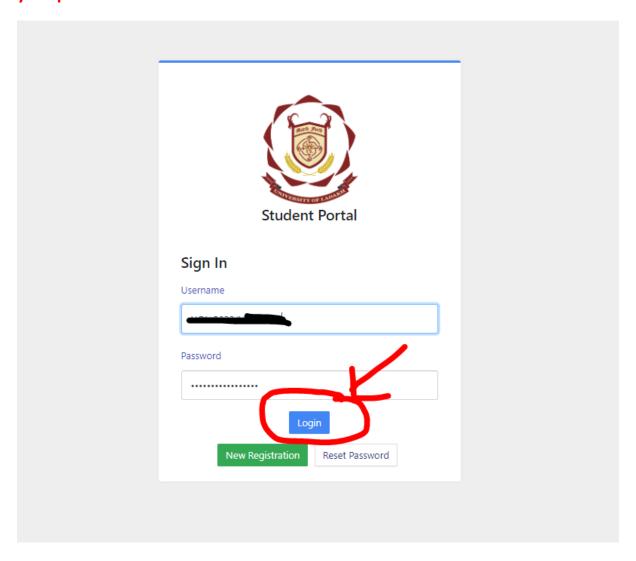
Step 1: Login into University Website: uol.ac.in and click on students portal.



Step 2: After Login you will get lo gin credentials.



Step 3: Enter your Registration Return Number and Password. If you forgot your password then click on RESET PASSWORD.



Step 4: Click on Login and you will get below interface.

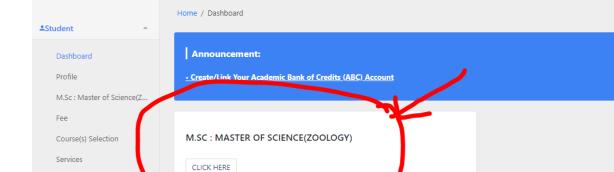
Samarth eGov

UOL

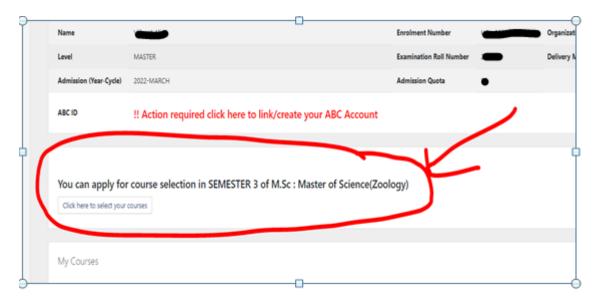
Profile Updated Details

&Examination

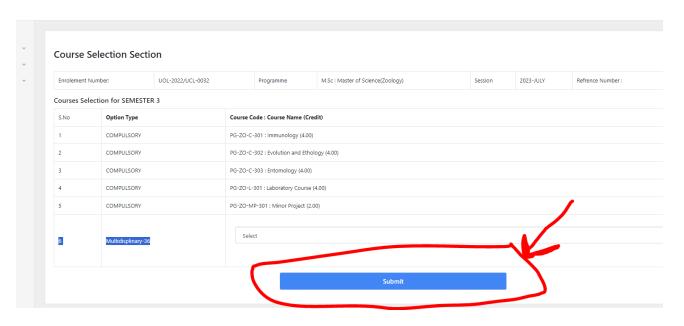
&Training & Placement



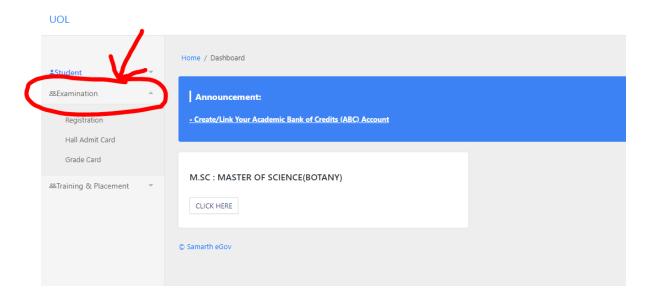
Step 5: Click here for course selection.



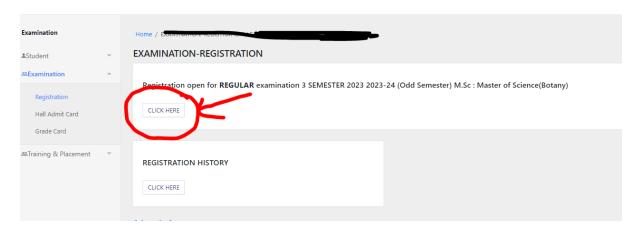
Step 6: Choose your courses from dropdown list and submit it.



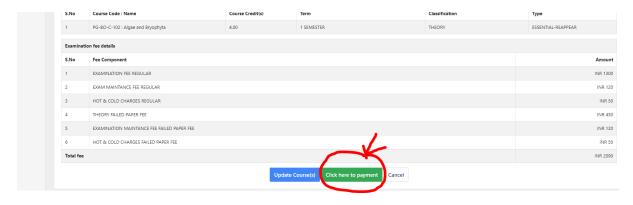
Step 7: After course submission, click on Examination on left corner shown below.



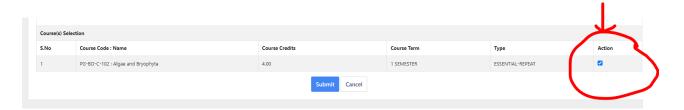
Step 8: click on registration shown below.



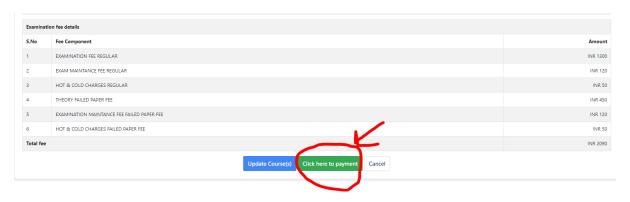
Step 9: Submit and Pay your examination fee shown below.



Step 10: Backlog Cases click on the action button to verify and to submit their backlog course shown below.



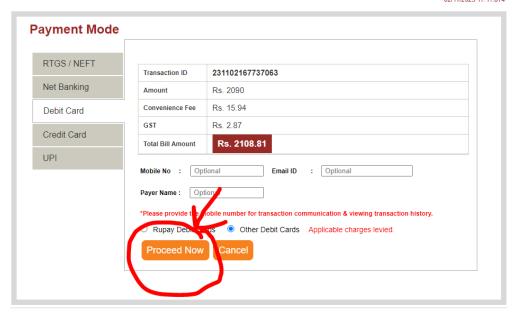
Step 11: After Submit Button click on fee paymet.

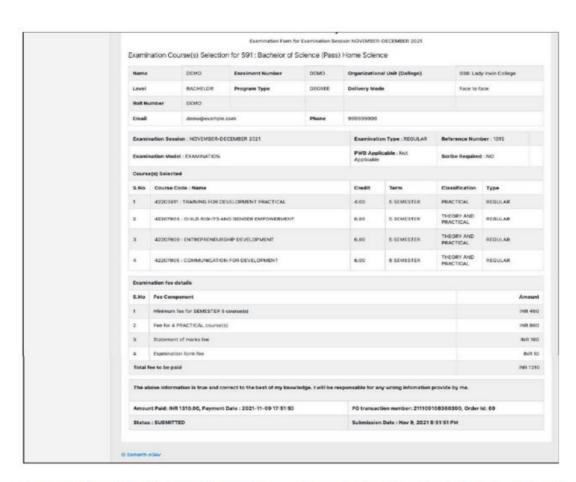


**BACKLOG CASES: Above examinations fees includes all the examination fee (Regular) and examination fee (Backlog).

Step 12: To Pay your examination fee click on PAY NOW.

Merchant: REGISTRAR UNIVERSITY OF LADAKH





After successful completion of the Examination Fee payment, students can download the examination form in the pdf format by clicking on the "**Print Application**" button located on the top right side of the student portal.